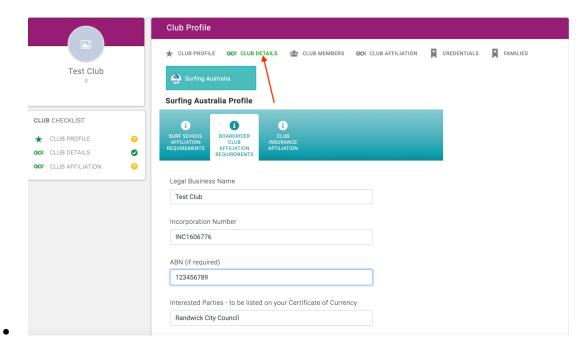
## **Boardrider Affiliation Steps**

- Login to the Go portal <u>GoMembership</u>
- Click menu
- Go to My Club and click Club Profiles (if you don't see a club profile please contact <u>adams@surfingnsw.com</u> to make you an administrator of your club)

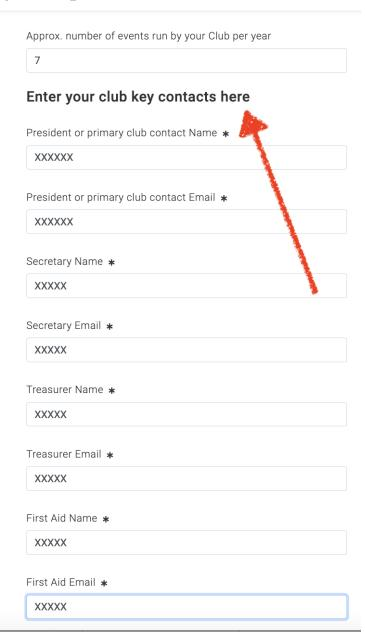


- Click CLUB DETAILS and make sure all the details are correct and filled in including your Club's Key Contacts. Fill in your INCORPORATION number. All boardrider clubs must be Incorporated prior to affiliation.
- Make sure your ABN is listed and interested parties so your CoC can be generated.

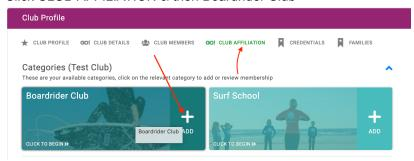


- Please make sure you have at least one member of the club who is a fully **Accredited Official** and one accredited **First Aid Officer** in your club.
- Click the link below to find out how to become an Official.
- https://surfingnsw.com.au/officiating/
- Please make sure you have filled out all of the required information and Club Key Contacts
  under Boardrider Affiliation Requirements (this will help us contact the right person with
  benefits and news throughout the year)

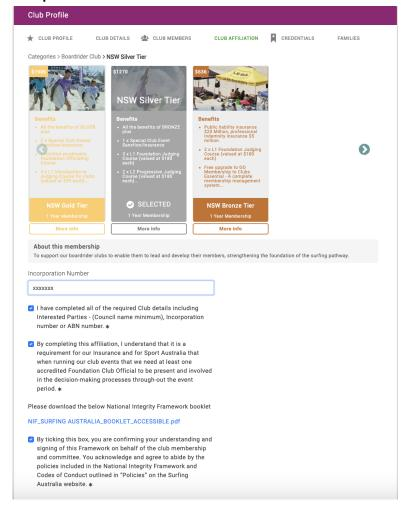




Click CLUB AFFILIATION & then Boardrider Club

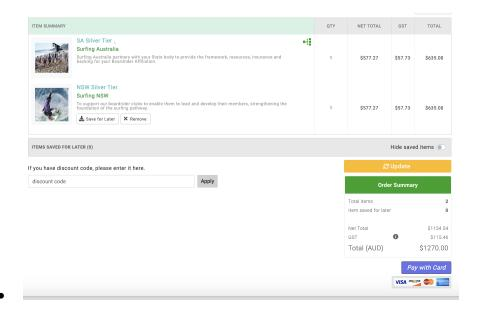


- Select your level of affiliation
- Fill in the mandatory fields and tick the box once you have filled in your clubs details and Incorporation number



- The affiliation options each have different benefits For more information on your specific affiliation please refer to the 2024 affiliation deck. Once you have selected your affiliation, click through to Checkout and Proceed to Cart.
- Please tick all boxes that apply and agree to terms.

Upon Checkout, you will see a breakdown of your affiliation costs and benefits between Surfing
Australia and Surfing NSW. This is displayed because your affiliation payment is split to cover the
respective costs associated with servicing our surfing community.



 After payment, your CoC will be generated and will be uploaded to the credentials of your Club and sent to you via email.

